



M5 Female Panel Mount, PCB Type, Front fastened, Shielded

• Connector series: M5

• Gender: Female

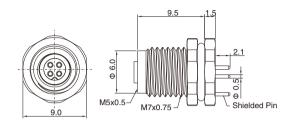
• Coding: A

• Locking type: Fix screw

• Mounting type: Front fastened

• Part No.: MB05FBSAFF**ST

**refers to pins number









■ General information

Seal / O-ring:	Epoxy resin / FKM
Connector nut/screw:	Brass with nickel plated
Connector contacts:	Brass with gold plated
Connector insert:	PA + GF
Ambient temperature:	-25℃ ~ +90℃
Standard:	IEC 61076-2-105

Insulation resistance:	≥100MΩ
Contact resistance:	≤5mΩ
Shielding:	Available
IP rating:	IP67 in locked condition
Mating endurance:	>500 cycles

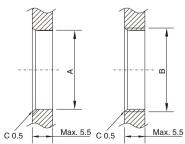
■ Electrical data & Mechanical data

Cont	tacts	Contacts		tage	Part No.	
Com		termination	current	A/C	D/C	Tart No.
03 pins	10 40 03	PCB version	1A	60V	60V	MB05FBSAFF03ST
04 pins	10 O2 40 O3	PCB version	1A	60V	60V	MB05FBSAFF04ST

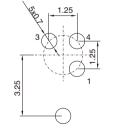
■ Panel Cut-out Dimensions

■ PCB Layout

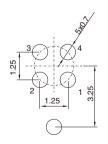
With bare hole With thread to screw in



	А	В
M7	$7.0^{+0.1}_{-0}$	M7x0.75



3P (Pin OD: Φ 0.5)



4P (Pin OD: Φ 0.5)

■ Remarks

• Please refer to Page 3 for products' part number encoding rule.

